

#### 2024 Action Plan

#### **Assembly Work Session – August 9, 2024**



#### **Presenters**

- Jed Drolet, Community
   Systems Program Manager
- Chase Burghgrave, Lead Neighborhood Planner

# **The HUD Planning Process**

#### **Required Plans**

- 5-year Consolidated Plan
  - Current: 2023-2027
- Annual Action Plan
- Consolidated Annual Performance and Evaluation Report (CAPER)

#### AHD Programs Covered by Con Plan

- CDBG: Community Development Block Grant
- HOME: HOME Investment Partnerships Program
- ESG: Emergency Solutions Grant
- HTF: National Housing Trust Fund (sometimes)

# **Funding Amounts**

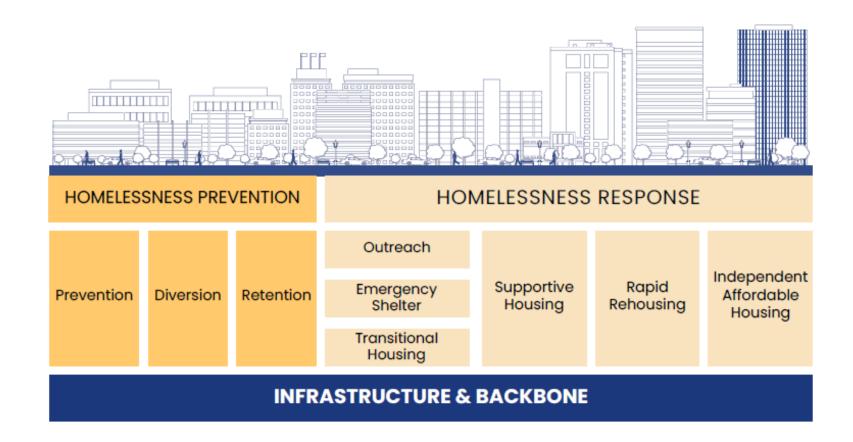
Program Year	CDBG	НОМЕ	ESG	HTF
2024	\$1,877,033	\$635,505	\$164,572	0
2023	\$1,872,494	\$773,536	\$166,518	0
2022	\$1,894,631	\$778,755	\$163,790	0
2021	\$1,948,478	\$748,644	\$155,133	0
2020	\$1,818,770	\$723,361	\$151,146	0

## Goals

#### **Primary Goals**

- Housing and Services
- Consistent with Anchored Home
- Allocation is designed to meet this priority as much as possible

### **Primary Goals**



#### **Constraints**

- Tight timelines
  - Allocations typically announced in Spring
  - Action Plan <u>must</u> be submitted to HUD by August 16 each year
- Limited funding
- Funding caps
  - E.g., services under CDBG (15%)

#### **Constraints**

- Reimbursement basis
- Constant balancing between money in and out

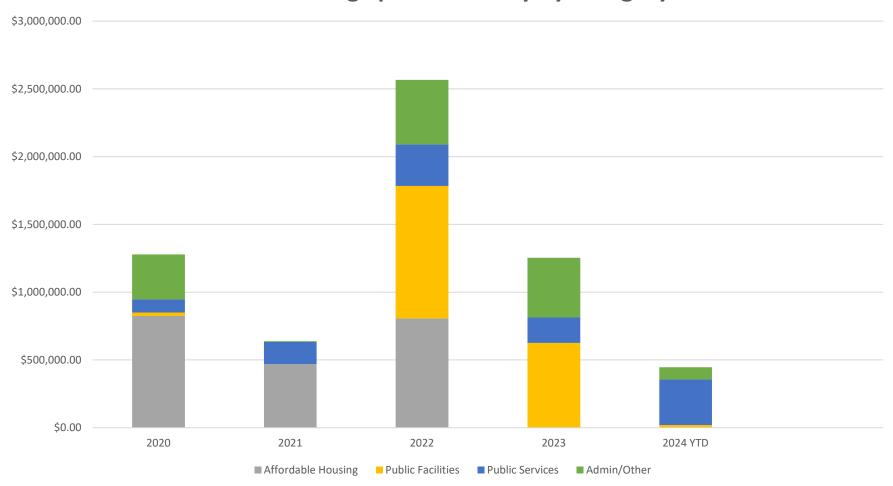
## **Consequences of Constraints**

- We know what <u>kinds</u> of projects we want to do
- But we don't always have <u>specific</u> projects lined up in time to put into the Action Plan
- Often have "TBD" go back and amend later

#### **Strategy**

- 2024 is a transitional year
- More collaborative process
- Increasing staffing
- Streamlining processes
  - Project management tools
  - Professional development
  - Redefining timelines

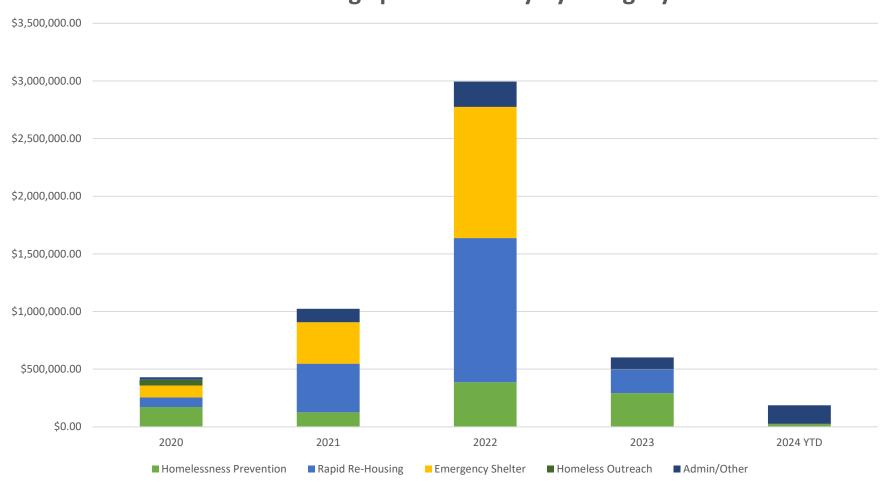
#### **CDBG Funding Spent Annually by Category**



#### **HOME Funding Spent Annually by Category**



#### **ESG Funding Spent Annually by Category**



#### **Spending Detail**

Grant Program/Year	Alloc	cated to Projects and Grant Admin	Expenditures (Spent)	Remaining	Utilization %	Ending Date
CDBG 2017	\$	1,632,907.00	\$ 1,579,458.47	\$ 53,448.53	96.73%	9/1/2024
CDBG 2018	\$	1,742,968.00	\$ 1,626,754.78	\$ 116,213.22	93.33%	9/1/2025
CDBG 2019	\$	1,720,154.00	\$ 1,644,577.49	\$ 75,576.51	95.61%	9/1/2026
CDBG 2020	\$	1,818,770.00	\$ 1,757,393.21	\$ 61,376.79	96.63%	9/1/2027
CDBG 2021	\$	1,948,478.00	\$ 1,244,395.30	\$ 704,082.70	63.86%	9/1/2028
CDBG 2022	\$	1,981,622.00	\$ 259,296.71	\$ 1,722,325.29	13.09%	9/1/2029
CDBG 2023	\$	1,887,494.00	\$ -	\$ 1,887,494.00	0.00%	9/1/2030
CDBG 2024	\$	1,877,033.00	\$ -	\$ 1,877,033.00	0.00%	TBD
HOME 2016	\$	850,239.00	\$ 847,547.42	\$ 2,691.58	99.68%	9/1/2024
HOME 2017	\$	552,470.00	\$ 534,368.40	\$ 18,101.60	96.72%	9/1/2025
HOME 2018	\$	1,020,985.00	\$ 991,998.05	\$ 28,986.95	97.16%	9/1/2026
HOME 2019	\$	492,364.00	\$ 489,648.33	\$ 2,715.67	99.45%	9/1/2027
HOME 2020	\$	857,961.00	\$ 719,647.85	\$ 138,313.15	83.88%	9/1/2028
HOME 2021	\$	1,036,644.00	\$ 358,611.15	\$ 678,032.85	34.59%	9/1/2029
HOME 2022	\$	778,755.00	\$ 228,718.05	\$ 550,036.95	29.37%	9/1/2030
HOME 2023	\$	858,036.00	\$ -	\$ 858,036.00	0.00%	9/30/2032
HOME 2024	\$	635,505.00	\$ -	\$ 635,505.00	0.00%	TBD
HESG 2021	\$	155,133.00	\$ 151,644.11	\$ 3,488.89	97.75%	10/25/2023
HESG 2022	\$	163,790.00	\$ 151,942.70	\$ 11,847.30	92.77%	2/8/2025
HESG 2023	\$	166,518.00	\$ -	\$ 166,518.00	0.00%	4/16/2026
HESG 2024	\$	164,572.00	\$ -	\$ 164,572.00	0.00%	TBD
Cares CDBG CV1 2020	\$	1,070,086.00	\$ 512,082.04	\$ 558,003.96	47.85%	3/3/2027
Cares CDBG CV3 2020	\$	1,991,655.00	\$ 350,223.68	\$ 1,641,431.32	17.58%	3/3/2027
HOME ARP 2021	\$	2,713,359.00	\$ -	\$ 2,713,359.00	0.00%	9/30/2030
Cumulative Totals	\$	28,117,498.00	\$ 13,448,307.74	\$ 14,669,190.26	47.83%	

- Strategic Direction
  - Fewer but larger projects
  - Leverage other funds
  - Target biggest community needs
    - Housing supply
    - Supportive services
- Transparent, competitive process for selecting projects

- For 2024:
  - RFGP for Housing Acquisition
    - Will allocate part of CDBG and HOME funds
  - In process; will go out mid-August
  - Substantial Amendment to allocate funds after RFGP
  - Other funds as before

- For 2025 (simultaneous action):
  - RFGP for Housing Acquisition
    - Will allocate part of CDBG and HOME funds
    - Same one as for 2024
  - RFGP for CDBG Public Services
  - Funds allocated through 2025
     Action Plan

- 2026 and subsequent years:
  - RFGP for Housing Acquisition
  - RFGP for CDBG Public Services
  - RFGPs go out before beginning of program year
  - Allocations through Annual Action Plan

# **Proposed Projects**

### **Proposed Projects – CDBG**

Projected Funding Sources	CDBG
2024 Allocation	\$ 1,877,033
Program Income	\$ -
Total Sources	\$ 1,877,033
Project Name	
CDBG Administrative	\$ 377,407
Mobile Home Repair	\$ 400,000
TBD - Acquisition	\$ 749,019
<b>Activity Delivery Costs</b>	\$ 66,052
Public Services - Choosing Our Roots	\$ 71,000
Public Services - Sitka Place Case Management - Rural CAP	\$ 72,560
Public Services - Residential Re-entry – New Life Development	\$ 76,000
Public Services - Homeless Outreach - Rural CAP	\$ 44,095
Public Services - Net 2 Ladder - Nine Star	\$ 17,900
Total	<b>\$ 1,877, 033</b>

## Proposed Projects – HOME

Projected Funding Sources	НОМЕ		
2024 Allocation	\$ 635,505		
Program Income	\$ 25,500		
Total Sources	\$ 661,005		
Project Name			
HOME Administrative	\$ 66,101		
CHDO Operating Expense - Habitat for Humanity	\$ 33,050		
CHDO Housing Development – Habitat for Humanity	\$ 99,151		
Housing Development – Habitat for Humanity	\$ 150,000		
TBD - Acquisition	\$ 199,221		
Rental Housing Development – Spenard East Phase 2 – Cook			
Inlet Housing Authority	\$ 113,483		
Total	\$ 661,005		

## **Proposed Projects – ESG**

Projected Funding Sources	ESG		
2024 Allocation	\$	164,572	
Program Income	\$	-	
Total Sources	\$	164,572	
Project Name			
ESG Administrative	\$	12,343	
Homelessness Prevention - ADRC		152,229	
Total	\$	164,572	

# Community Development Block Grant – Proposed Projects

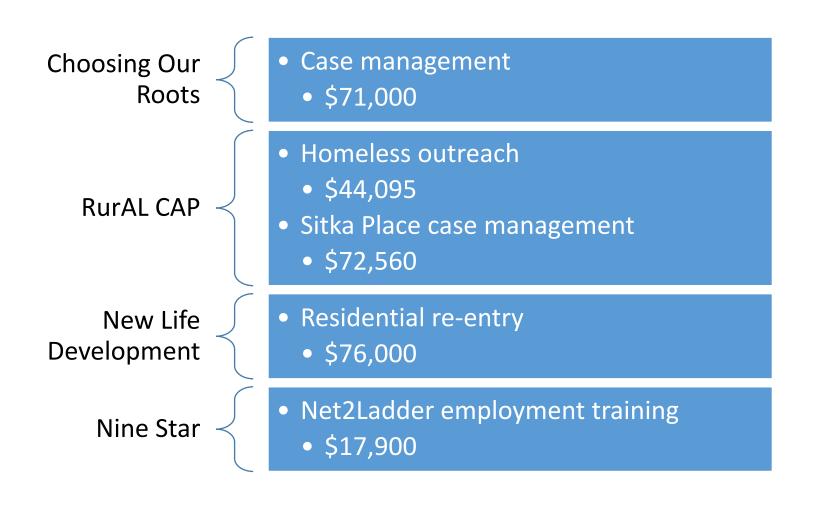
Projects
TBD
(RFGP)

• Acquisition for Housing
• \$749,019

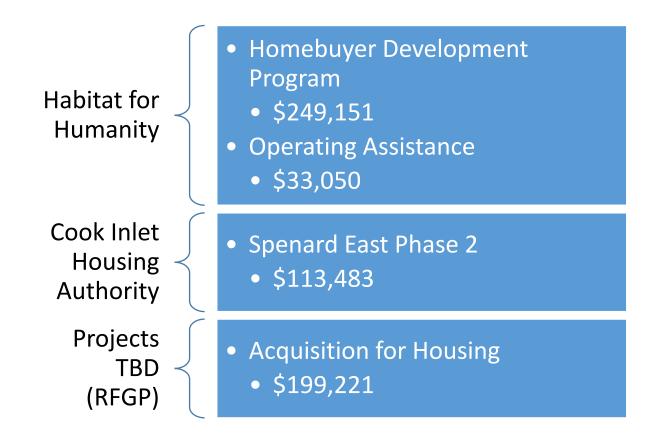
Operator
being
selected
(RFP)

• Mobile Home Repair
• \$400,000

# **Community Development Block Grant – Proposed Services**



# **HOME Investment Partnerships – Proposed Projects/Services**



# **Emergency Solutions Grants – Proposed**Allocation

Aging and Disability Resource Center

- Homelessness Prevention
  - \$152,229

2023 outcomes (from CAPER):
Assisted 155 individuals (84 adults and 71 children)
Expended \$196,315 (2020 and 2022 funding)

# **Timelines**

#### **MOA 2024 Action Plan**

#### Public Meetings:

Winter 2023 –Spring 2024

#### Public Notice of Draft:

• July 2024

#### Public Comment Period/ Hearing:

• July 2024

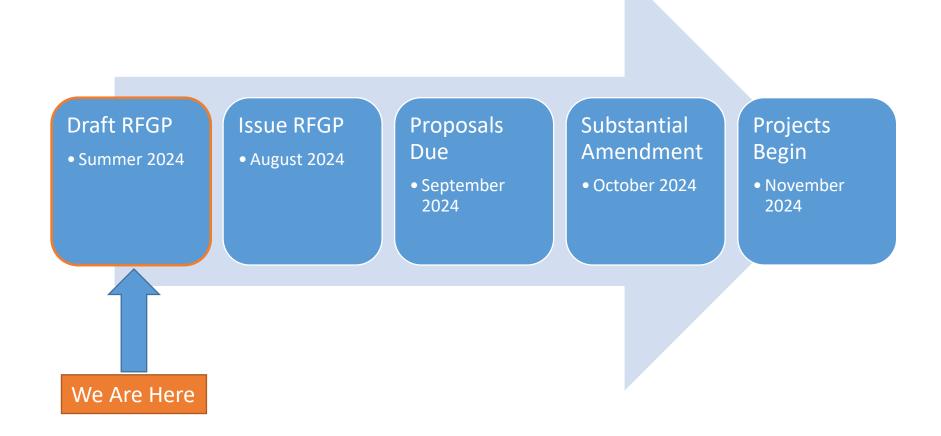
### Assembly Approval:

• August 2024

#### Target Submission:

• August 16, 2024

We Are Here



#### **MOA 2025 Action Plan**

#### Public Meetings:

• Summer - Fall 2024

#### Public Notice of Draft:

• October 2024

#### Public Comment Period/ Hearing:

• November 2024

#### Assembly Approval:

• November 2024

#### Target Submission:

• Spring 2025

We Are Here

#### Consultation

- HHAND Commission
- ACEH/CoC
- Federation of Community Councils
- Individual Community Councils
- Social Service Agencies
- AHFC
- Any other interested organization

#### **Comment Period**

- July 1 August 5, 2024
- Minimum 30 days
- Public Hearing July 17, 2024
- Comments will be incorporated in final plan

#### **Questions?**



## Thank you!



**Contact info:** 

Jed Drolet

(907) 343-4285

jedediah.drolet@anchorageak.gov

Chase Burghgrave

(907) 343-4876

chase.burghgrave@anchorageak.govahdcsdplans@anchorageak.gov